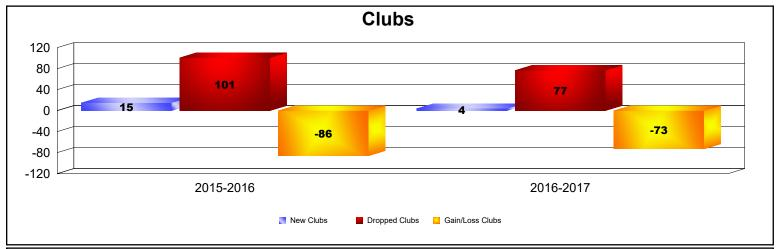
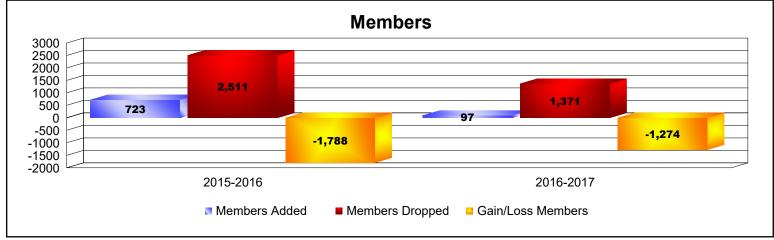
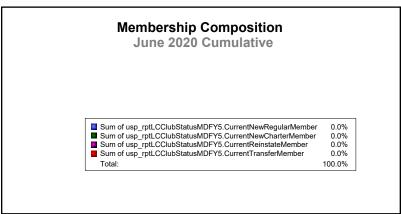
Multiple District 323

Year	New Clubs	Dropped Clubs	Gain/ Loss Clubs	New Members	Charter Members	Reinstate Members	Transfer Members	Total Member Added	Total Members Dropped	Gain/ Loss Members
2015-2016	15	101	-86	129	472	119	3	723	2,511	-1,788
2016-2017	4	77	-73	10	87	0	0	97	1,371	-1,274
Average	10	89	-80	70	280	60	2	410	1,941	-1,531





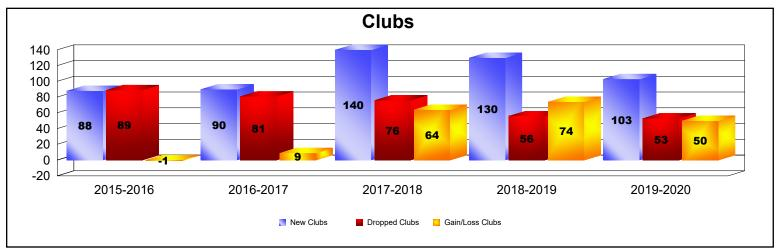


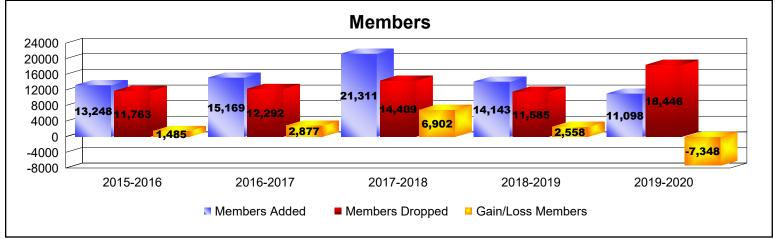
Gender Comparison June 2020 Cumulative

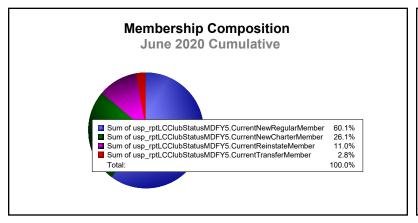
MBR0065 Page 1 of 3 9/9/2020 2:55:58AM

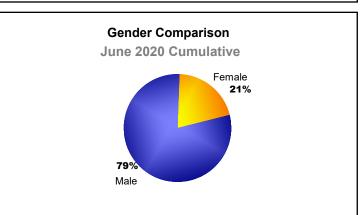
Multiple District 324

Year	New Clubs	Dropped Clubs	Gain/ Loss Clubs	New Members	Charter Members	Reinstate Members	Transfer Members	Total Member Added	Total Members Dropped	Gain/ Loss Members
2015-2016	88	89	-1	8,729	3,093	1,192	234	13,248	11,763	1,485
2016-2017	90	81	9	10,941	2,915	1,125	188	15,169	12,292	2,877
2017-2018	140	76	64	15,190	3,826	1,980	315	21,311	14,409	6,902
2018-2019	130	56	74	9,079	3,902	1,017	145	14,143	11,585	2,558
2019-2020	103	53	50	6,674	2,892	1,223	309	11,098	18,446	-7,348
Average	110	71	39	10,123	3,326	1,307	238	14,994	13,699	1,295





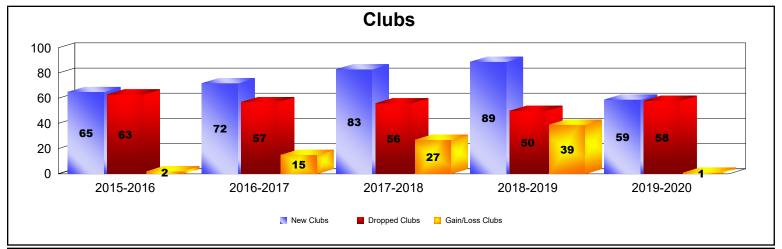


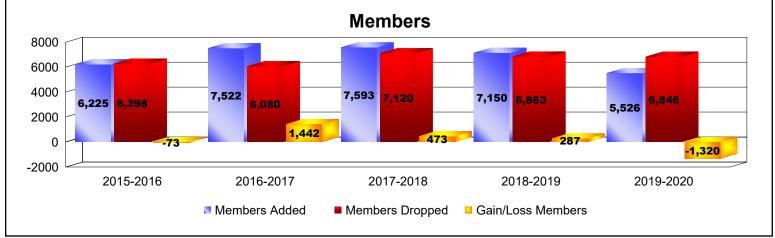


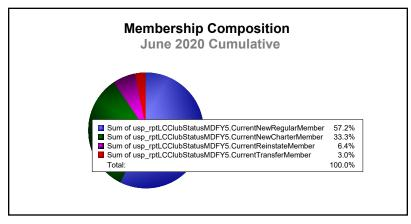
MBR0065 Page 2 of 3 9/9/2020 2:55:58AM

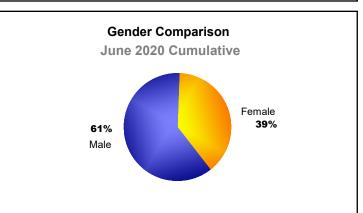
Undistricted

Year	New Clubs	Dropped Clubs	Gain/ Loss Clubs	New Members	Charter Members	Reinstate Members	Transfer Members	Total Member Added	Total Members Dropped	Gain/ Loss Members
2015-2016	65	63	2	3,852	1,803	390	180	6,225	6,298	-73
2016-2017	72	57	15	5,089	1,981	285	167	7,522	6,080	1,442
2017-2018	83	56	27	4,730	2,434	246	183	7,593	7,120	473
2018-2019	89	50	39	4,020	2,615	344	171	7,150	6,863	287
2019-2020	59	58	1	3,163	1,839	356	168	5,526	6,846	-1,320
Average	74	57	17	4,171	2,134	324	174	6,803	6,641	162









MBR0065 Page 3 of 3 9/9/2020 2:55:58AM